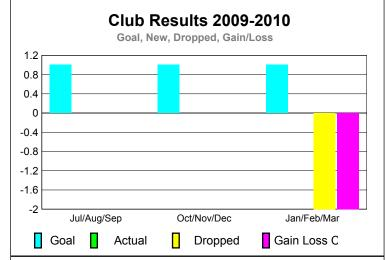
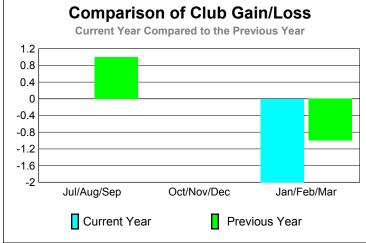


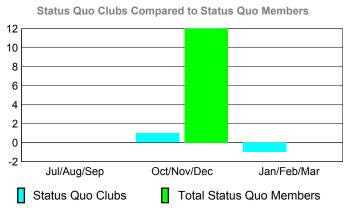
# GMT: CARL HARRELL Location: FLORIDA GMT CA: 1

	<u>Club</u> Results 2009-2010				<u>Clubs</u> 2008-2009
Month	New Club <u>Goal</u>	Actual New <u>Clubs</u>	Actual Dropped <u>Clubs</u>	Gain/ Loss of <u>Clubs</u>	Gain/ Loss of <u>Clubs</u>
Jul/Aug/Sep	1	0	0	0	1
Oct/Nov/Dec	1	0	0	0	0
Jan/Feb/Mar	1	0	-2	-2	-1
Totals	3	0	-2	-2	0

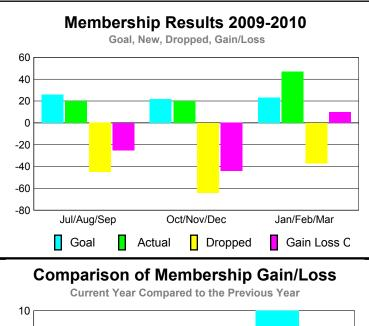


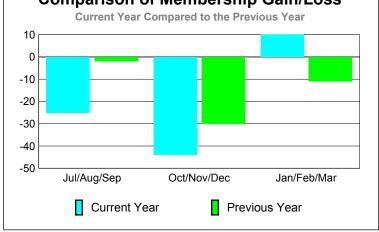


### YTD Status Quo Clubs 2009-2010

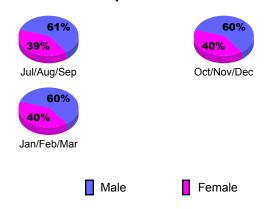


#### **MEMBERSHIP Membership** Results <u>Membership</u> 2009-2010 2008-2009 Net Actual Actual Gain/ Gain/ Memb New Dropped Loss of Loss of Month Goal Memb Memb Memb **Memb** Jul/Aug/Sep 26 -45 -25 -2 20 Oct/Nov/Dec -30 22 20 -64 -44 Jan/Feb/Mar 23 47 -37 10 -11 Totals 87 -146 -59 -43





### **Gender Comparison 2009-2010**






**GMT: CARL HARRELL Location: BAHAMAS** GMT CA: 1

		<u>Club</u> <b>200</b>	<u>Clubs</u> 2008-2009		
Month	New Club <u>Goal</u>	Actual New <u>Clubs</u>	Actual Dropped <u>Clubs</u>	Gain/ Loss of <u>Clubs</u>	Gain/ Loss of <u>Clubs</u>
Jul/Aug/Sep	0	0	0	0	0
Oct/Nov/Dec	0	0	0	0	0
Jan/Feb/Mar	0	0	0	0	0
Totals	0	0	0	0	0

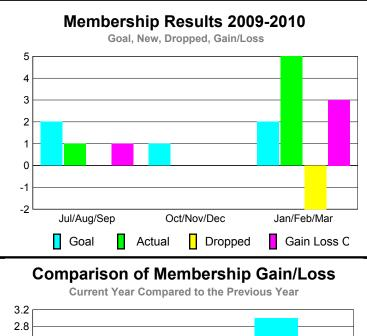
# **Club Results 2009-2010** Goal, New, Dropped, Gain/Loss -2 -6 Jul/Aug/Sep Oct/Nov/Dec Jan/Feb/Mar Goal Actual Dropped Gain Loss C

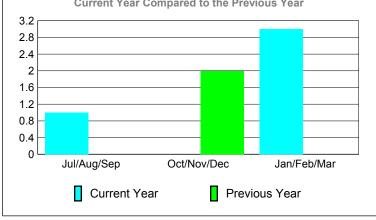


## YTD Status Quo Clubs 2009-2010

Status Quo Clubs Compared to Status Quo Members 6 4 2 0 -2 -4 -6 Jan/Feb/Mar Jul/Aug/Sep Oct/Nov/Dec Status Quo Clubs Total Status Quo Members

<u> MEMBERSHIP</u>							
	<u>Membership</u> Results				Membership		
	2009-2010				2008-2009		
Month	Net Memb <u>Goal</u>	Actual New <u>Memb</u>	Actual Dropped <u>Memb</u>	Gain/ Loss of <u>Memb</u>	Gain/ Loss of <u>Memb</u>		
Jul/Aug/Sep	2	1	0	1	0		
Oct/Nov/Dec	1	0	0	0	2		
Jan/Feb/Mar	2	5	-2	3	0		
Totals	5	6	-2	4	2		





# Gender Comparison 2009-2010

